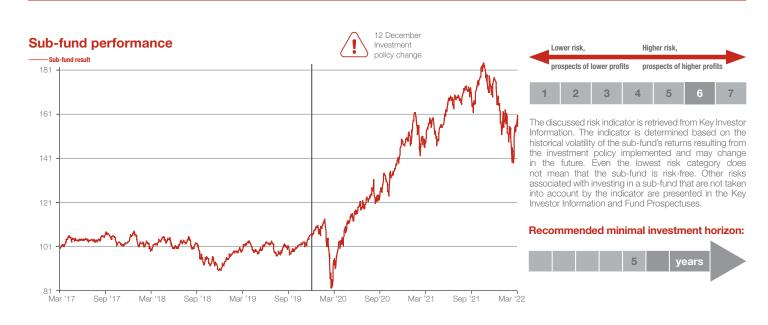


GENERALI AKCJI: MEGATRENDY

Equity sub-fund



The investment objective of the sub-fund is the long-term increase in the value of assets as a result of investment value growth. Generali Akcji: Megatrendy is the sub-fund of stocks of issuers from developed markets. Generali Akcji: Megatrendy invests mainly in stocks of companies with high growth potential listed in developed markets (among others in the USA, Europe, Japan), denominated in foreign currencies. The sub-fund's portfolio is mainly composed of stocks of foreign companies operating in fast-growing industries and having unique solutions for the manufactured products and offered services. The exchange rate risk is being hedged by transactions in foreign currency derivatives.



Sub-fund performance*

| | YTD | 1 month | 3 months | 6 months | 1 year | 2 years | 3 years** | 4 years** | 5 years** | 10 years** |
|--------------------------------|--------|---------|----------|----------|--------|---------|-----------|-----------|-----------|------------|
| Generali Akcji: Megatrendy (%) | -11.96 | 0.37 | -11.96 | -5.69 | 3.56 | 63.10 | 57.13 | 55.92 | 55.83 | _ |

^{*} Performance of the sub-fund is calculated on the basis of last working days of each month.

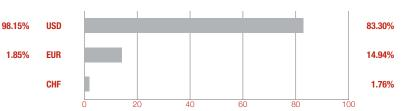
On February 1, 2021, the name of the subfund changed. The old name of the subfund - Generali Globalnych Akcji Wzrostu.

^{**} Presented performance of the sub-fund's was achieved during the previously implemented investment policy (which no longer apply). Data based on own calculations from March 31. 2022.

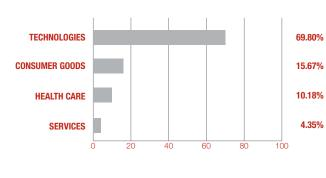
Asset allocation

SHARES AND OTHER EQUITIES DERIVATIVES 0 20 40 60 80 100

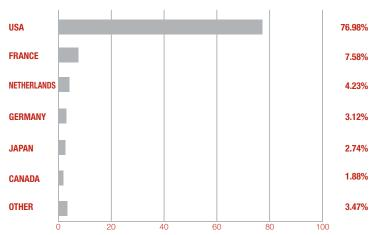
Currency structure



Sector allocation



Country risk breakdown





Adam WoźnySub-fund Manager

Sub-fund profile

| Sub-fund type | equity sub-fund |
|--|----------------------------------|
| Inception date | 30 April 2013 |
| Maximum front-load fee according to table of fee | 5% |
| Minimal initial payment | 100 PLN |
| Minimal next payments | 100 PLN |
| Maximum management fee | 2.00% |
| Actual management fee | 2.00% |
| Sub-fund Manager | Adam Woźny, Michał Milewski |
| Net asset value | 226.99 mln PLN |
| Value of participation unit | 201.36 PLN |
| Bank account numbers | 13 1880 0009 0000 0013 0089 2000 |

Investor profile

The sub-fund is addressed to investors who:

- intend to invest in the sub-fund investing in stocks of global growth companies,
- plan to diversify their portfolio of funds with the stock sub-fund investing in developed markets,
- accept high investment risk,
- whose investment horizon is at least 5 years.

On February 1, 2021, the name of the subfund changed. The old name of the subfund - Generali Globalnych Akcji Wzrostu.



10 biggest positions

| NVIDIA CORP | ISIN: US67066G1040 | 4.42% |
|-----------------------------------|--------------------|-------|
| MICROSOFT CORP | ISIN: US5949181045 | 4.16% |
| AMAZON.COM INC | ISIN: US0231351067 | 3.52% |
| ASML HOLDING NV | ISIN: NL0010273215 | 3.42% |
| NIKE INC -CL B | ISIN: US6541061031 | 3.28% |
| ANALOG DEVICES, INC. | ISIN: US0326541051 | 3.27% |
| MICRON TECHNOLOGY INC | ISIN: US5951121038 | 2.80% |
| ADOBE INC | ISIN: US00724F1012 | 2.71% |
| APPLIED MATERIALS INC | ISIN: US0382221051 | 2.63% |
| TAKE-TWO INTERACTIVE SOFTWARE INC | ISIN: US8740541094 | 2.63% |

Risk measures (for 12 months)

| _ E | Beta to WIG | 0.37 |
|-----|--------------------|--------|
| S | Sharpe's ratio | 0.18 |
| 5 | Standard deviation | 15.18% |
| | | |

Dictionary

Beta to WIG – this ratio shows the relation between changes in the value of a fund unit and changes in the WIG index. Beta of 1 means that changes in the value of a fund unit are the same as changes in the WIG index. Beta below 1 means that a growth (decrease) in the benchmark by 1% is usually connected with a growth (decrease) in the value of the WIG index by less than 1%. Beta over 1 means that a growth (decrease) in the WIG index by 1% is usually connected with a growth (decrease) in the value of a fund unit by more than 1%.

Sharpe's ratio - this ratio shows the profitability of risk borne by the fund compared to safe investments (e.g. treasury bonds). The higher the Sharpe's ratio, the lower the risk at which the return of the fund is generated compared to safe investments.

Standard deviation – this ratio shows how risky the given fund is. The higher the ratio, the more volatile the price of a fund unit. This ratio is used to compare the risk of funds with a similar profile (e.g. equity funds).

On February 1, 2021, the name of the subfund changed. The old name of the subfund - Generali Globalnych Akcji Wzrostu.



This material is distributed to advertise or promote services provided by Generali Investments TFI S.A.

Presented financial information concerns the indicated period in the past and does not constitute a guarantee of achievement of similar results in the future. The result presented does not include front-load fees associated with investing in a given sub-fund or taxes. Front-load fees and applicable taxes may be deducted from the result.

The Generali Euro sub-fund is denominated in EUR. Incoming and outgoing payments by way of purchase or sale of participation units in the sub-fund are made in EUR. In the event a participant intends to obtain investment returns in a currency other than EUR, the participant must take into account the fact that any returns may increase or decrease as a result of currency fluctuations.

The Generali Dolar sub-fund is denominated in USD. Incoming and outgoing payments by way of purchase or sale of participation units in the sub-fund are made in USD. In the event a participant intends to obtain investment returns in a currency other than USD, the participant must take into account the fact that any returns may increase or decrease as a result of currency fluctuations.

No guarantee of achievement of the objectives of the investment funds; there is a possibility of a decrease in value, including the loss of a part of the invested funds. A high volatility of the net asset value: Generali Akcje Małych i Średnich Spółek, Generali Akcje Wzrostu, Generali Akcje: Nowa Europa, Generali Korona Akcje, Generali Korona Zrównoważony, Generali Stabilny Wzrost, Generali Obligacje: Nowa Europa, Generali Akcje: Turcja, Generali Akcji: Megatrendy w Generali Fundusze^{FIO} oraz Generali Obligacje Aktywny, Generali Obligacje Globalne Rynki Wschodzące, Generali Złota, Generali Euro, Generali Akcji Amerykańskich, Generali Akcji Europejskich in Generali Fundusze^{FIO}.

The possibility of the deposit more than 35% of assets of Generali Korona Dochodowy, Generali Korona Obligacje, Generali Stabiliny Wzrost, Generali Korona Zrównoważony, Generali Złota, Generali Aktywny Dochodowy, SGB Dłużny, Generali Akcji Europejskich, Generali Akcji Amerykańskich in securities issued or guaranteed by the Polish Treasury or the Polish National Bank, and in the case of Generali Dolar, Generali Obligacje: Nowa Europa, Generali Akcji: Turcja, Generali Akcji: Megatrendy oraz Generali Oszczędnościowy also in securities issued or guaranteed by: Australia, Austria, Belgium, Bulgaria, Canada, Cyprus, Czech Republic, Denmark, Estonia, Finland, France, Germany, Great Britain, Greece, Hungary, Iceland, Ireland, Italy, Japan, Latvia, Lithuania, Luxembourg, Malta, Mexico, Netherlands, New Zealand, Norway, Poland, Portugal, Romania, Slovakia, Slovenia, South Korea, Spain, Sweden, Switzerland, Turkey, United States of America and the European Investment Bank and World Bank (The International Bank for Reconstruction and Development).

Information prospectuses, Key investor information, information for clients of AIF, tables of fees, information on investment risk and taxes are available through the website: www.generali-investments.pl. Generali Investments TFI S.A. operates under a licence from the Securities and Exchange Commission (currently: Polish Financial Supervision Authority) of 1 June 1995, no. of decision KPW-4073-1\95. The material is translated into English from the Polish document. In case of any doubts, the Polish version shall prevail.

Any questions?



801 144 144

(+48) 22 449 03 33 (Monday to Friday from 9:00 to 17:00)



tfi@generali-investments.pl

