

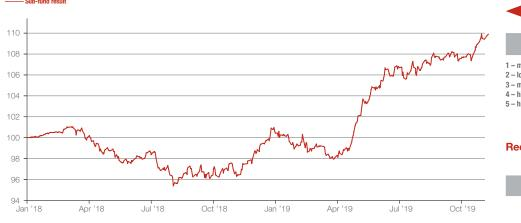
GENERALI OBLIGACJE GLOBALNE RYNKI WSCHODZĄCE

Bond sub-fund



Generali Bonds Global Emerging Markets is a debt sub-fund whose assets are invested primarily in debt instruments of issuers from emerging countries (eg. India, South Korea, China, Malaysia, Indonesia, Brazil, Mexico, China) as well as from Poland, Central and Eastern Europe, including derivatives. The sub-fund is characterized by a lack of strict rules for the selection of investments to the portfolio and their high volatility. The selection of investments in the portfolio of the sub-fund is executed mainly on the basis of the current assessment and forecasts of the macroeconomic developments in the country of the issuer of the security and their impact on the market interest rates.

Sub-fund performance





Recommended minimal investment horizon:

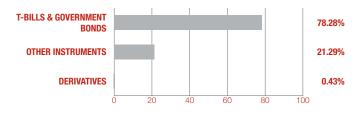
2			years	

Sub-fund performance*

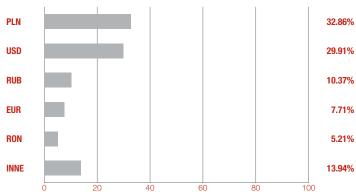
	1 month	3 months	6 months	1 year	2 years	5 years	10 years
Generali Obligacje Globalne Rynki Wschodzące (%)	2.08	3.13	7.50	14.91	_	_	_

^{*} Performance of the sub-fund is calculated on the basis of last working days of each month. Data based on own calculations from December 30, 2019.

Asset allocation



Currency structure





Adam SzymkoSub-fund Manager

Sub-fund profile

Sub-fund type	debt sub-fund		
Inception date	26 January 2018		
Maximum front-load fee according to table of fees 5			
Minimal initial payment	for institutional Clients: 1,000 PLN for individuals: the equivalent of 40,000 euro		
Minimal next payments	100 PLN		
Maximum management fee	4%		
Actual management fee	2%		
Sub-fund Manager	Adam Szymko		
Net asset value	17.77 mln PLN		
Value of participation unit	111.81 PLN		
Bank account numbers	30 1880 0009 0000 0013 0152 2000		

Investor profile

The sub-fund is addressed to investors, who:

- are willing to participate in income from emerging market bonds,
- are willing to participate in the increase in the value and interest income from Sovereign bonds,
- have at least a 2-year investment horizon,
- want to reduce risk throught geographic diversification,
- want to have a transparent, flexible form of investment with high liquidity,
- accept moderate investment risk.

This is not a sub-fund for investors, who:

- want to have a capital guarantee,
- have investment horizon shorter than 2 years.



10 biggest positions

DS0726	ISIN: PL0000108866	21.06%
VanEck Vectors J.P Morgan EM Local Currency Bond ETF	ISIN: US92189H3003	12.47%
WZ0524	ISIN: PL0000110615	11.21%
RUB0333	ISIN: RU000A0JXFM1	10.18%
ISHARES J.P. MORGAN EM LOCAL CURRENCY BOND ETF	ISIN: US4642865178	7.55%
ROM0931	ISIN: RO1631DBN055	5.11%
THB1226	ISIN: TH0623036C06	4.79%
KSA0739	ISIN: XS2024543055	4.07%
EGT1159	ISIN: XS2079846635	3.68%
ANG1149	ISIN: XS2083302500	3.67%

Risk measures (for 12 months)

Beta to WIG	0.38
Sharpe's ratio	2.01
Standard deviation	6.67%
Duration	9.03
YTM	5.42%

Dictionary

Beta to WIG – this ratio shows the relation between changes in the value of a fund unit and changes in the WIG index. Beta of 1 means that changes in the value of a fund unit are the same as changes in the WIG index. Beta below 1 means that a growth (decrease) in the benchmark by 1% is usually connected with a growth (decrease) in the value of the WIG index by less than 1%. Beta over 1 means that a growth (decrease) in the WIG index by 1% is usually connected with a growth (decrease) in the value of a fund unit by more than 1%.

Sharpe's ratio - this ratio shows the profitability of risk borne by the fund compared to safe investments (e.g. treasury bonds). The higher the Sharpe's ratio, the lower the risk at which the return of the fund is generated compared to safe investments.

Standard deviation – this ratio shows how risky the given fund is. The higher the ratio, the more volatile the price of a fund unit. This ratio is used to compare the risk of funds with a similar profile (e.g. equity funds).

Duration – this ratio shows the change in the value of the debt part of the fund in reaction to a change in interest rates. The higher the duration, the bigger effect of a change in interest rates on a change in the value of a fund unit i.e. the higher the risk connected with the same.

YTM – (yield *to maturity*) – this ratio shows the rate of return that investors obtain when buying a bond at the current market price and holding it in their portfolio until maturity.



This material is distributed to advertise or promote services provided by Generali Investments TFI S.A.

Presented financial information concerns the indicated period in the past and does not constitute a guarantee of achievement of similar results in the future. The result presented does not include front-load fees associated with investing in a given sub-fund or taxes. Front-load fees and applicable taxes may be deducted from the result.

The Generali Euro sub-fund is denominated in EUR. Incoming and outgoing payments by way of purchase or sale of participation units in the sub-fund are made in EUR. In the event a participant intends to obtain investment returns in a currency other than EUR, the participant must take into account the fact that any returns may increase or decrease as a result of currency fluctuations.

The Generali Dolar sub-fund is denominated in USD. Incoming and outgoing payments by way of purchase or sale of participation units in the sub-fund are made in USD. In the event a participant intends to obtain investment returns in a currency other than USD, the participant must take into account the fact that any returns may increase or decrease as a result of currency fluctuations.

No guarantee of achievement of the objectives of the investment funds; there is a possibility of a decrease in value, including the loss of a part of the invested funds.

A high volatility of the net asset value: Generali Akcje Małych i Średnich Spółek, Generali Akcje Wzrostu, Generali Akcje: Nowa Europa, Generali Korona Akcje, Generali Korona Zrównoważony, Generali Stabilny Wzrost, Generali Obligacje: Nowa Europa, Generali Akcje: Turcja, Generali Globalnych Akcji Wzrostu in Generali Fundusze^{FIO} and Generali Obligacje Aktywny, Generali Obligacje Globalne Rynki Wschodzące, Generali Akcje: Daleki Wschód, Generali Euro, Generali Akcje Biopharma, Generali Akcje Selektywny Globalny, Generali Zagraniczny in Generali Fundusze^{SFIO}.

The possibility of the deposit more than 35% of assets of Generali Korona Dochodowy, Generali Korona Obligacje, Generali Stabilny Wzrost, Generali Korona Zrównoważony, Generali Akcje: Daleki Wschód, Generali Aktywny Dochodowy, Generali Zagraniczny, SGB Dłużny, Generali Aktywa Polskie in securities issued or guaranteed by the Polish Treasury or the Polish National Bank, and in the case of Generali Oblar, Generali Obligacje: Nowa Europa, Generali Akcje: Turcja, Generali Globalnych Akcji Wzrostu and Generali Oszczędnościowy also in securities issued or guaranteed by: Australia, Australia, Belgium, Bulgaria, Canada, Cyprus, Czech Republic, Denmark, Estonia, Finland, France, Germany, Great Britain, Greece, Hungary, Iceland, Italy, Japan, Latvia, Lithuania, Luxembourg, Malta, Mexico, Netherlands, New Zealand, Norway, Poland, Portugal, Romania, Slovakia, Slovenia, South Korea, Spain, Sweden, Switzerland, Turkey, United States of America and the European Investment Bank and World Bank (The International Bank for Peconstruction and Development).

Information prospectuses, Key investor information, information for clients of AIF, tables of fees, information on investment risk and taxes are available through the website: www.generali-investments.pl.

Generali Investments TFI S.A. operates under a licence from the Securities and Exchange Commission (currently: Polish Financial Supervision Authority) of 1 June 1995, no. of decision KPW-4073-1\(0.95\).

Any questions?



801 144 144

(+48) 22 449 03 33 (Monday to Friday from 8:00 to 18:00)



tfi@generali-investments.pl

