

GENERALI KORONA DOCHODOWY

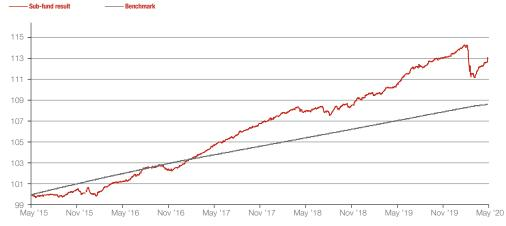
Debt securities sub-fund



The investment objective of the sub-fund is an increase in the value of assets as a result of investment value growth. Generali Korona Dochodowy is the sub-fund of debt securities. The sub-fund invests mainly in debt securities whose interest rate is fixed for periods not longer than 397 days or that have a residual maturity of 397 days or less. The sub-fund invests in both debt instruments issued by state governments and enterprises. The sub-fund invests mainly in Poland and the region of Central and Eastern Europe. In order to hedge exchange rate risk, the sub-fund may enter into derivative contracts.



Sub-fund performance vs. benchmark





The risk index, presented in this document is based on the Key Investor Information. It results from historical data, and thus may change in the future. The risk index will result from the implemented investment policy. Even the lowest risk category does not mean that a given sub-fund is risk-free.

Recommended minimal investment horizon:

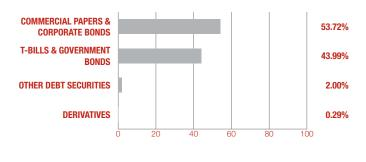


Sub-fund performance vs. benchmark*

| | 1 month | 3 months | 6 months | 1 year | 2 years | 5 years | 10 years |
|-------------------------------|---------|----------|----------|--------|---------|---------|----------|
| Generali Korona Dochodowy (%) | 0.78 | -0.96 | 0.05 | 2.31 | 4.73 | 12.89 | 41.57 |
| Benchmark (%) | 0.08 | 0.29 | 0.67 | 1.43 | 2.98 | 8.48 | 31.81 |
| Difference | 0.71 | -1.25 | -0.62 | 0.88 | 1.75 | 4.41 | 9.76 |

^{*} Performance of the sub-fund and its benchmark is calculated on the basis of last working days of each month. Data based on own calculations from May 31, 2020.

Asset allocation

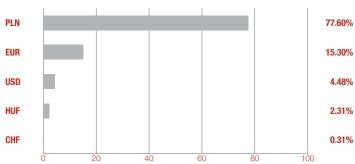


Benchmark**

3 month WIBID (Warsaw Interbank Bid Rate)

** The model portfolio, which is a point of reference to evaluation of fund assets management results.

Currency structure





Andrzej Czarnecki Sub-fund Manager

Sub-fund profile

| Sub-fund type | short-term debt sub-fund |
|---|----------------------------------|
| Inception date | 1 March 1997 |
| Maximum front-load fee according to table of fe | 0% |
| Minimal initial payment | 100 PLN |
| Maximum management fee | 1% |
| Actual management fee | 0.9% |
| Performance fee | 5% over reference rate*** |
| Sub-fund Manager | Andrzej Czarnecki |
| Net asset value | 5 169.62 mln PLN |
| Value of participation unit | 228.60 PLN |
| Bank account numbers | 43 1880 0009 0000 0013 0017 5018 |

^{***} reference rate – 3 month WIBID.

Investor profile

The sub-fund is addressed to investors who:

- intend to invest their financial surplus in the sub-fund of debt securities issued by state governments and enterprises,
- accept low investment risk,
- whose investment horizon is at least 6 months.



10 biggest positions

| IZ0823 | ISIN: PL0000105359 | 6.97% |
|---------|--------------------|-------|
| WZ0525 | ISIN: PL0000111738 | 5.97% |
| PS1024 | ISIN: PL0000111720 | 4.10% |
| PS0123 | ISIN: PL0000110151 | 3.87% |
| WZ0126 | ISIN: PL0000108817 | 3.26% |
| ENA0624 | ISIN: PLENEA000096 | 2.77% |
| PS0422 | ISIN: PL0000109492 | 2.60% |
| BGK1023 | ISIN: PL0000500252 | 2.56% |
| PS0424 | ISIN: PL0000111191 | 2.34% |
| HUN0426 | ISIN: XS2161992198 | 1.98% |

Risk measures (for 12 months)

| Sharpe's ratio | 0.41 |
|--------------------|-------|
| Standard deviation | 2.81% |
| Duration | 1.87 |
| YTM | 2.83% |

Dictionary

Sharpe's ratio - this ratio shows the profitability of risk borne by the fund compared to safe investments (e.g. treasury bonds). The higher the Sharpe's ratio, the lower the risk at which the return of the fund is generated compared to safe investments.

Standard deviation – this ratio shows how risky the given fund is. The higher the ratio, the more volatile the price of a fund unit. This ratio is used to compare the risk of funds with a similar profile (e.g. equity funds).

Duration – this ratio shows the change in the value of the debt part of the fund in reaction to a change in interest rates. The higher the duration, the bigger effect of a change in interest rates on a change in the value of a fund unit i.e. the higher the risk connected with the same.

YTM – (yield *to maturity*) – this ratio shows the rate of return that investors obtain when buying a bond at the current market price and holding it in their portfolio until maturity.



This material is distributed to advertise or promote services provided by Generali Investments TFI S.A.

Presented financial information concerns the indicated period in the past and does not constitute a guarantee of achievement of similar results in the future. The result presented does not include front-load fees associated with investing in a given sub-fund or taxes. Front-load fees and applicable taxes may be deducted from the result.

The Generali Euro sub-fund is denominated in EUR. Incoming and outgoing payments by way of purchase or sale of participation units in the sub-fund are made in EUR. In the event a participant intends to obtain investment returns in a currency other than EUR, the participant must take into account the fact that any returns may increase or decrease as a result of currency fluctuations.

The Generali Dolar sub-fund is denominated in USD. Incoming and outgoing payments by way of purchase or sale of participation units in the sub-fund are made in USD. In the event a participant intends to obtain investment returns in a currency other than USD, the participant must take into account the fact that any returns may increase or decrease as a result of currency fluctuations.

No guarantee of achievement of the objectives of the investment funds; there is a possibility of a decrease in value, including the loss of a part of the invested funds. A high volatility of the net asset value: Generali Akcje Małych i Średnich Spółek, Generali Akcje Wzrostu, Generali Akcje: Nowa Europa, Generali Korona Akcje, Generali Korona Zrównoważony, Generali Stabilny Wzrost, Generali Obligacje: Nowa Europa, Generali Akcje: Turcja, Generali Globalnych Akcji Wzrostu w Generali Fundusze⁶⁰ oraz Generali Obligacje Aktywny, Generali Obligacje Globalne Rynki Wschodzące, Generali Złota, Generali Akcji Amerykańskich, Generali Akcji Europejskich in Generali Fundusze⁸¹⁰.

The possibility of the deposit more than 35% of assets of Generali Korona Dochodowy, Generali Korona Obligacje, Generali Stabilny Wzrost, Generali Korona Zrównoważony, Generali Złota, Generali Akcjie Dolary, Generali Akcjie Luropejskich, Generali Akcjie Amerykańskich in securities issued or guaranteed by the Polish Treasury or the Polish National Bank, and in the case of Generali Dolar, Generali Obligacje: Nowa Europa, Generali Akcjie: Turcja, Generali Globalnych Akcji Wzrostu oraz Generali Oszczędnościowy also in securities issued or guaranteed by: Australia, Australia, Belgium, Bulgaria, Canada, Cyprus, Czech Republic, Denmark, Estonia, Finland, France, Germany, Great Britain, Greece, Hungary, Iceland, Ireland, Italy, Japan, Latvia, Lithuania, Luxembourg, Malta, Mexico, Netherlands, New Zealand, Norway, Poland, Portugal, Romania, Slovakia, Slovenia, South Korea, Spain, Sweden, Switzerland, Turkey, United States of America and the European Investment Bank and World Bank (The International Bank for Reconstruction and Development).

Information prospectuses, Key investor information, information for clients of AIF, tables of fees, information on investment risk and taxes are available through the website: www.generali-investments.pl. Generali Investments TFI S.A. operates under a licence from the Securities and Exchange Commission (currently: Polish Financial Supervision Authority) of 1 June 1995, no. of decision KPW-4073-1\95. The material is translated into English from the Polish document. In case of any doubts, the Polish version shall prevail.

Any questions?



801 144 144

(+48) 22 449 03 33 (Monday to Friday from 9:00 to 17:00)



tfi@generali-investments.pl

