

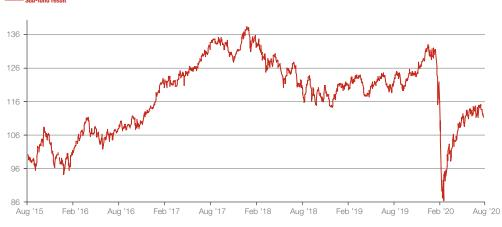
GENERALI AKCJE: NOWA EUROPA

Equity sub-fund



The investment objective of the sub-fund is a long-term increase in the value of assets as a result of investment value growth. Generali Akcje: Nowa Europa is the equity sub-fund. The sub-fund invests mainly in stocks of companies from the region of Central and Eastern Europe. Another object of sub-fund investments may be American depository receipts (ADR) or global depositary receipts (GDR).

Sub-fund performance





The discussed risk indicator is retrieved from Key Investor Information. The indicator is determined based on the historical volatility of the sub-fund's returns resulting from the investment policy implemented and may change in the future. Even the lowest risk category does not mean that the sub-fund is risk-free. Other risks associated with investing in a sub-fund that are not taken into account by the indicator are presented in the Key Investor Information and Fund Prospectuses.

Recommended minimal investment horizon:

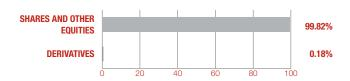


Sub-fund performance*

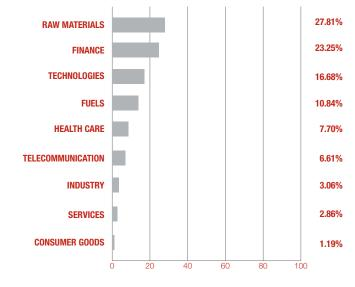
| | 1 month | 3 months | 6 months | 1 year | 2 years | 5 years | 10 years |
|---------------------------------|---------|----------|----------|--------|---------|---------|----------|
| Generali Akcje: Nowa Europa (%) | -0.04 | 2.71 | -3.35 | -8.21 | -7.42 | 11.21 | 24.03 |

^{*} Performance of the sub-fund is calculated on the basis of last working days of each month. Data based on own calculations from August 31. 2020.

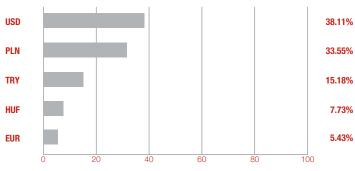
Asset allocation



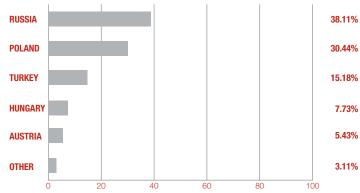
Sector allocation of equity portfolio



Currency structure



Geographical allocation of equity portfolio





Ryszard RusakSub-fund Manager

Sub-fund profile

| Sub-fund type | equity sub-fund |
|--|----------------------------------|
| Inception date | 1 August 2006 |
| Maximum front-load fee according to table of fee | s 5% |
| Minimal initial payment | 100 PLN |
| Maximum management fee | 3% |
| Actual management fee | 3% |
| Performance fee | 25% over reference rate** |
| Sub-fund Manager | Ryszard Rusak |
| Net asset value | 20.59 mln PLN |
| Value of participation unit | 112.40 PLN |
| Bank account numbers | 59 1880 0009 0000 0013 0023 7004 |

^{**}reference rate - 2 x 1 year WIBID



Investor profile

The sub-fund is addressed to investors who:

- intend to invest in the sub-fund investing in stocks of companies from Central and Eastern Europe.
- · accept very high investment risk.
- whose investment horizon is at least 5 years.

10 biggest positions

| ASELSAN ELEKTRONIK SANAYI | ISIN: TRAASELS91H2 | 7.13% |
|-----------------------------|--------------------|-------|
| POLYUS PJSC-REG S-GDR | ISIN: US73181M1172 | 6.57% |
| LUKOIL PJSC | ISIN: US69343P1057 | 6.07% |
| ERSTE GROUP BANK AG | ISIN: AT0000652011 | 5.19% |
| SBERBANK-SPONSORED ADR | ISIN: US80585Y3080 | 4.94% |
| YANDEX NV | ISIN: NL0009805522 | 4.64% |
| MMC NORILSK NICKEL PJSC-ADR | ISIN: US55315J1025 | 4.63% |
| KGHM POLSKA MIEDŹ SA | ISIN: PLKGHM000017 | 4.61% |
| TEN SQUARE GAMES SA | ISIN: PLTSQGM00016 | 4.51% |
| RICHTER GEDEON NYRT | ISIN: HU0000123096 | 4.36% |

Risk measures (for 12 months)

| Beta to WIG | 0.92 |
|--------------------|--------|
| Sharpe's ratio | -0.37 |
| Standard deviation | 24.01% |

Dictionary

Beta to WIG – this ratio shows the relation between changes in the value of a fund unit and changes in the WIG index. Beta of 1 means that changes in the value of a fund unit are the same as changes in the WIG index. Beta below 1 means that a growth (decrease) in the benchmark by 1% is usually connected with a growth (decrease) in the value of the WIG index by less than 1%. Beta over 1 means that a growth (decrease) in the WIG index by 1% is usually connected with a growth (decrease) in the value of a fund unit by more than 1%.

Sharpe's ratio - this ratio shows the profitability of risk borne by the fund compared to safe investments (e.g. treasury bonds). The higher the Sharpe's ratio. the lower the risk at which the return of the fund is generated compared to safe investments.

Standard deviation – this ratio shows how risky the given fund is. The higher the ratio. the more volatile the price of a fund unit. This ratio is used to compare the risk of funds with a similar profile (e.g. equity funds).



This material is distributed to advertise or promote services provided by Generali Investments TFI S.A.

Presented financial information concerns the indicated period in the past and does not constitute a guarantee of achievement of similar results in the future. The result presented does not include front-load fees associated with investing in a given sub-fund or taxes. Front-load fees and applicable taxes may be deducted from the result.

The Generali Euro sub-fund is denominated in EUR. Incoming and outgoing payments by way of purchase or sale of participation units in the sub-fund are made in EUR. In the event a participant intends to obtain investment returns in a currency other than EUR. the participant must take into account the fact that any returns may increase or decrease as a result of currency fluctuations.

The Generali Dolar sub-fund is denominated in USD. Incoming and outgoing payments by way of purchase or sale of participation units in the sub-fund are made in USD. In the event a participant intends to obtain investment returns in a currency other than USD. the participant must take into account the fact that any returns may increase or decrease as a result of currency fluctuations.

No guarantee of achievement of the objectives of the investment funds; there is a possibility of a decrease in value. including the loss of a part of the invested funds. A high volatility of the net asset value: Generali Akcje Małych i Średnich Spółek. Generali Akcje Wzrostu. Generali Akcje: Nowa Europa. Generali Korona Akcje. Generali Korona Zrównoważony. Generali Stabilny Wzrost. Generali Obligacje: Nowa Europa. Generali Akcje: Turcja. Generali Globalnych Akcji Wzrostu w Generali Fundusze⁶⁰ oraz Generali Obligacje Aktywny. Generali Obligacje Globalne Rynki Wschodzące. Generali Złota. Generali Akcji Amerykańskich. Generali Akcji Europejskich in Generali Fundusze⁸¹⁰.

The possibility of the deposit more than 35% of assets of Generali Korona Dochodowy. Generali Korona Obligacje. Generali Stabilny Wzrost. Generali Korona Zrównoważony. Generali Złota. Generali Akcji Amerykańskich in securities issued or guaranteed by the Polish Treasury or the Polish National Bank. and in the case of Generali Oblar. Generali Obligacje: Nowa Europa. Generali Akcji: Turcja. Generali Globalnych Akcji Wzrostu oraz Generali Oszczędnościowy also in securities issued or guaranteed by: Australia. Australia. Australia. Belgium. Bulgaria. Canada. Cyprus. Czech Republic. Denmark. Estonia. Finland. France. Germany. Great Britain. Greece. Hungary. Iceland. Ireland. Italy. Japan. Latvia. Lithuania. Luxembourg. Malta. Mexico. Netherlands. New Zealand. Norway. Poland. Portugal. Romania. Slovakia. Slovenia. South Korea. Spain. Sweden. Switzerland. Turkey. United States of America and the European Investment Bank and World Bank (The International Bank for Reconstruction and Development).

Information prospectuses. Key investor information. information for clients of AIF. tables of fees. information on investment risk and taxes are available through the website: www.generali-investments.pl. Generali Investments TFI S.A. operates under a licence from the Securities and Exchange Commission (currently: Polish Financial Supervision Authority) of 1 June 1995. no. of decision KPW-4073-1\95. The material is translated into English from the Polish document. In case of any doubts, the Polish version shall prevail.

Any questions?



801 144 144

(+48) 22 449 03 33 (Monday to Friday from 9:00 to 17:00)



tfi@generali-investments.pl

